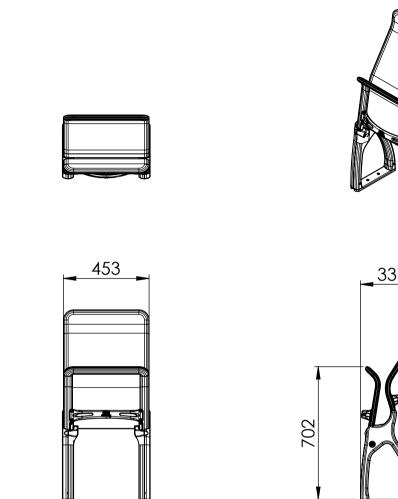


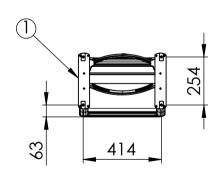
1:20 Scale Dimensions are in mm Tolerance ± 10 mm

UP POSITION

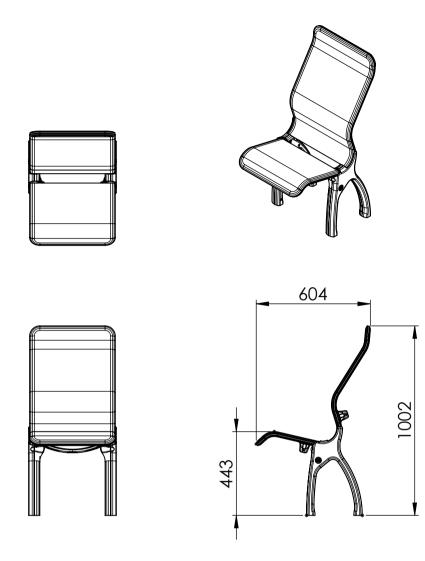
A Division of UES International


*	
DRAWING	LD-SF03-FUS-455000
REVISION	
DATE	18/07/2018
MODEL	SEA FORCE FOLD UP SEAT
VARIANT	450mm HB
ACCESSORIES	<ol> <li>LEG BRIDGE (WELD OR RIVET MOUNTING)</li> </ol>





# DOWN POSITION



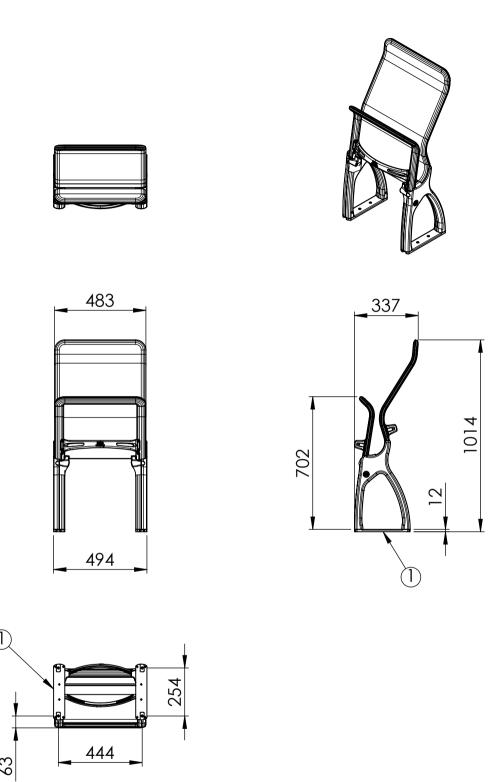


1:20 Scale Dimensions are in mm Tolerance ± 10 mm

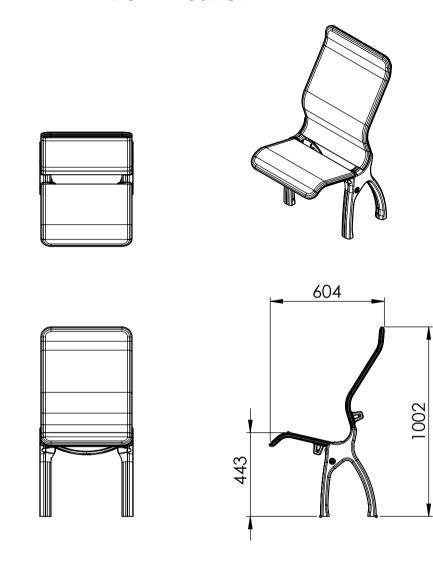
A Division of UES International


DRAWING	LD-SF03-FUS-485000
REVISION	
DATE	18/07/2018
MODEL	SEA FORCE FOLD UP SEAT
VARIANT	480mm HB
ACCESSORIES	<ol> <li>LEG BRIDGE (WELD OR RIVET MOUNTING)</li> </ol>

## **UP POSITION**



# DOWN POSITION



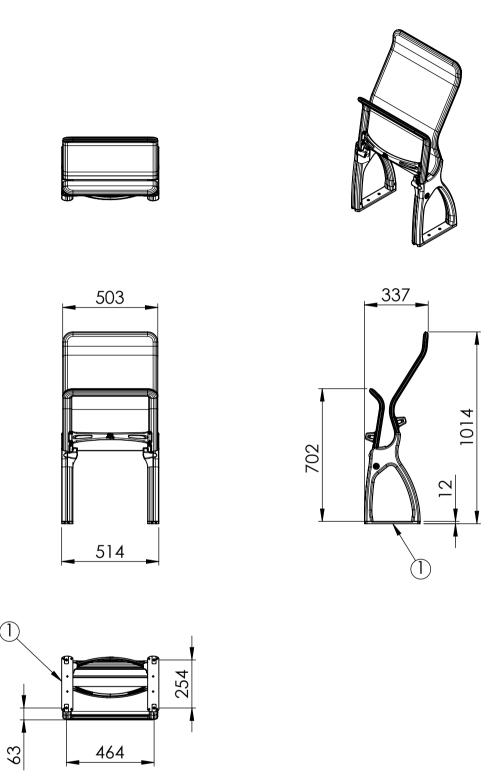


1:20 Scale Dimensions are in mm Tolerance ± 10 mm

A Division of UES International

DRAWING	LD-SF03-FUS-505000
REVISION	
DATE	18/07/2018
MODEL	SEA FORCE FOLD UP SEAT
VARIANT	500mm HB
ACCESSORIES	<ol> <li>LEG BRIDGE (WELD OR RIVET MOUNTING)</li> </ol>

## **UP POSITION**



# DOWN POSITION

